

Alternatives Survey Results

**July 2013** 



→Help make the vision for a better tomorrow a reality!

Background \*

Get Involved \*

Current Work Items \*



#### Quick Links

#### Share your opinion!



Ever wanted to attend a town hall meeting in your pajamas?

#### Community Ambassador



Community Ambassador Team (CAT) Help your community get connected



#### Contact Us

About the Houston Galveston Regional Plan





Articles, plans, presentations, agendas, minutes and more



#### Preferred Sustainability

Earn extra points when applying for grants



#### Upcoming Events

Join us at an upcoming event in your region















#### →Help make the vision for a better tomorrow a reality!

#### What choices should we make when planning for the **future of our region**?



WIN GIFT CARD

amazon.com

Forecasts by the Houston-Galveston Area Council predict that by the year 2040, our region will:

- Grow by 3.5 million people
- Gain 1.9 million jobs
- Become a "majority minority" population

For this survey, please consider three possible futures for the region. Each represents

one of the top three areas residents indicated were important during a survey conducted in early 2012 - Less Time on the Road, Greener Region, Competitive Workforce. As a baseline when thinking about these three alternative futures, please consider the Current Course, or what the future may look like if we don't make any changes to our current growth, environmental and educational trends.



#### 2040 Current Course

- · Existing trends continue
- No major policy changes
- Most of growth occurs outside of existing towns
- Traffic congestion increases
- · Large amount of natural areas lost to development
- · Education concerns not addressed, leading to a less competitive workforce



#### 2040 Alternative Future: Less Time on the Road

- · Most of growth occurs in existing places
- More jobs and housing located closer together
- Reduction in travel times, costs
   Some new housing is smaller sized, in walkable areas
  - · More investment in sidewalks, bikeways, public transportation
  - · Better air quality



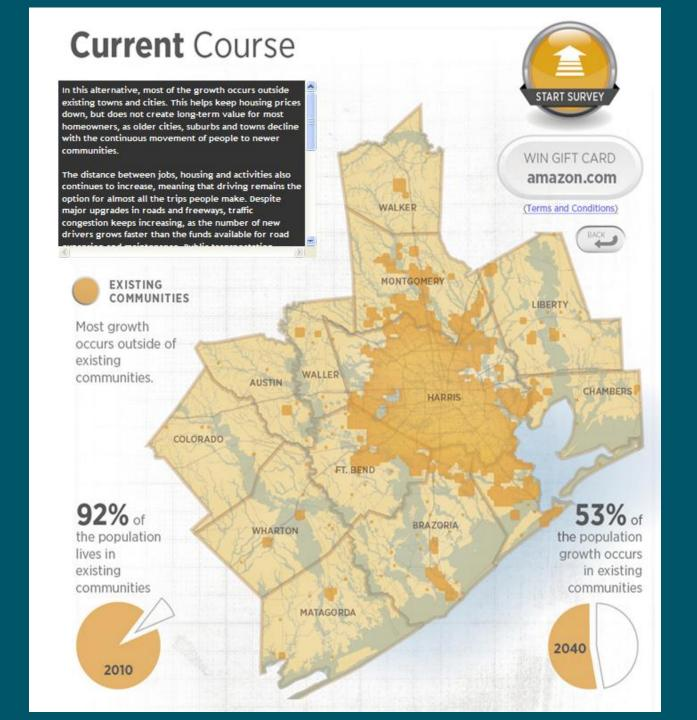
#### 2040 Alternative Future: Greener Region

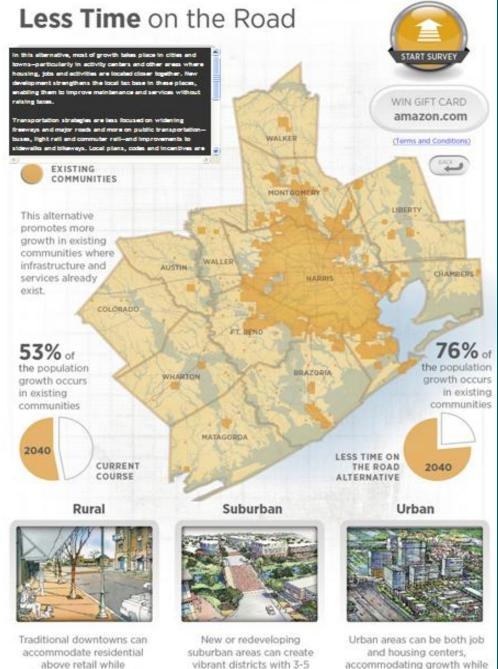
- Air and water quality improved
- · Development reduced in flood and storm surge vulnerable areas
- · Best natural areas preserved
- · New businesses, workers. tourists attracted by natural
- Greener practices adopted by local governments



#### 2040 Alternative Future: Competitive Workforce

- Increase in education attainment of residents
- Community factors, such as poverty and crime, addressed
- · Highly skilled workforce
- Competitive economic region
- · Good jobs and job training opportunities





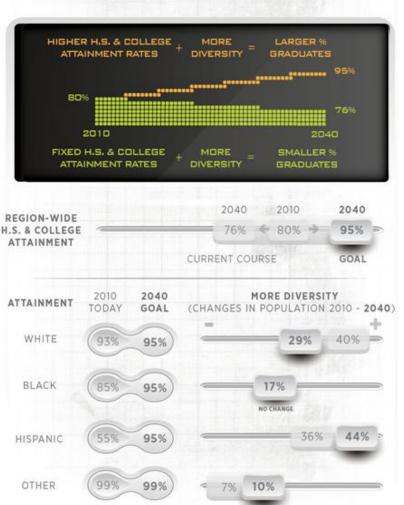
maintaining their character.

story buildings mixing housing and retail.

creating areas to live, work, learn and play.







# Getting the Word Out

#### Survey Distribution Methods:

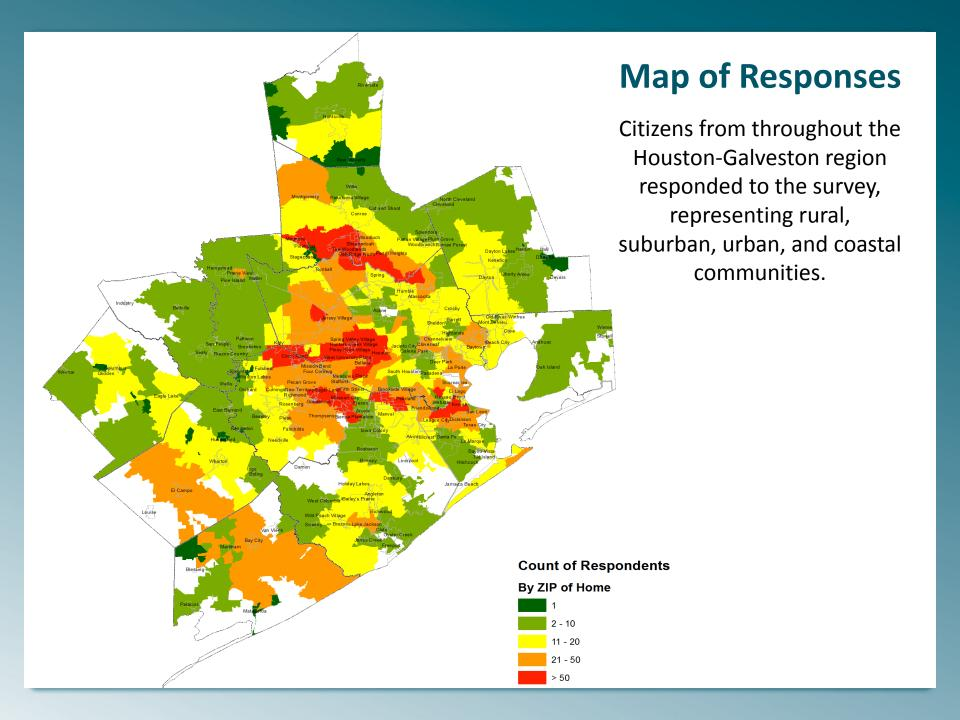
- Online
- E-blasts
- Targeted presentations
- Community meetings
- iPad surveys
- Kiosks



# Six Languages

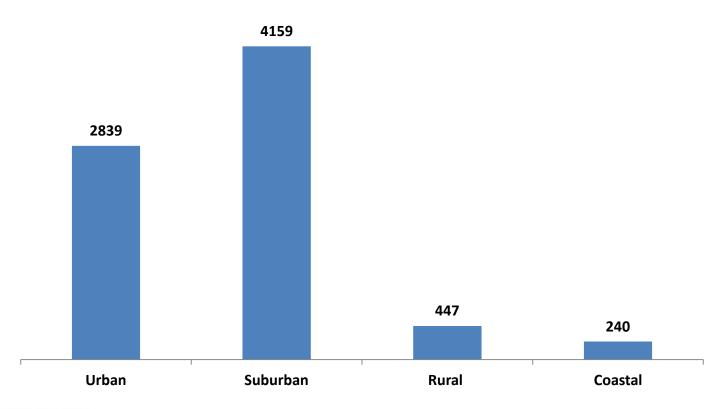






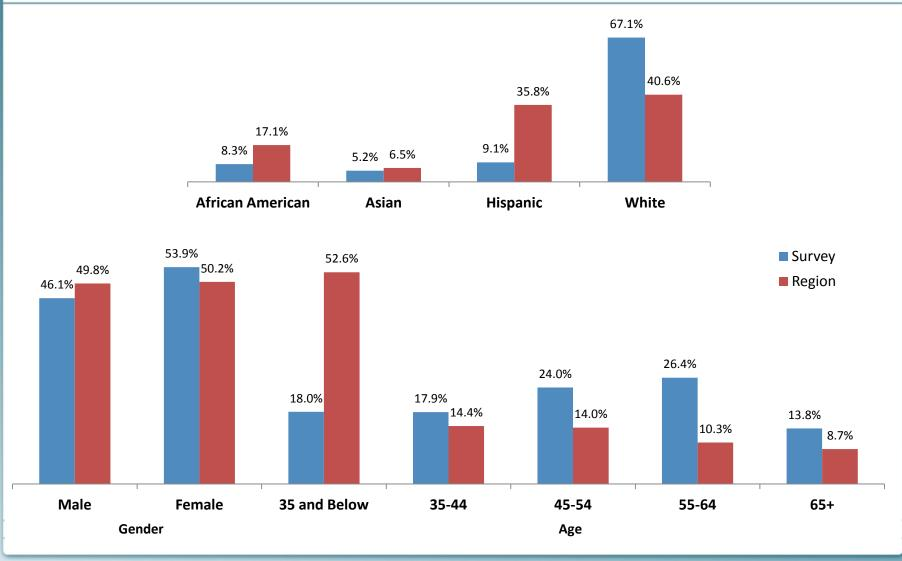
# **Geographic Summary**

Total Survey Respondents: 7,677

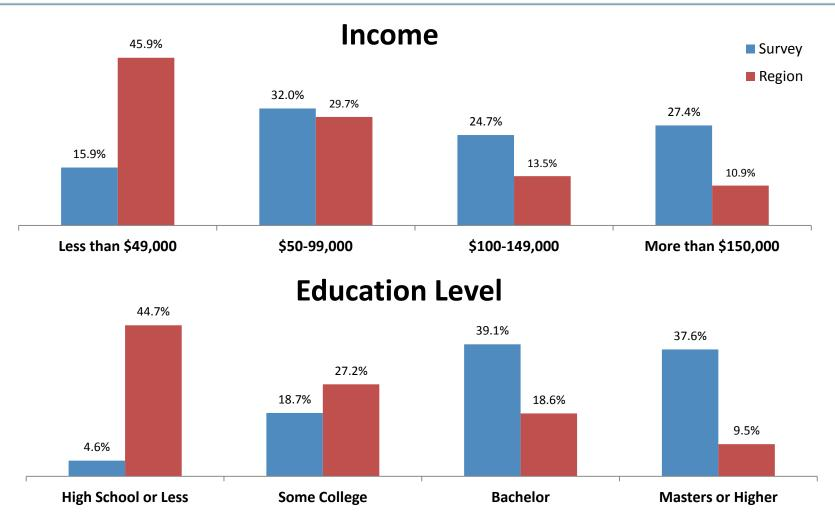




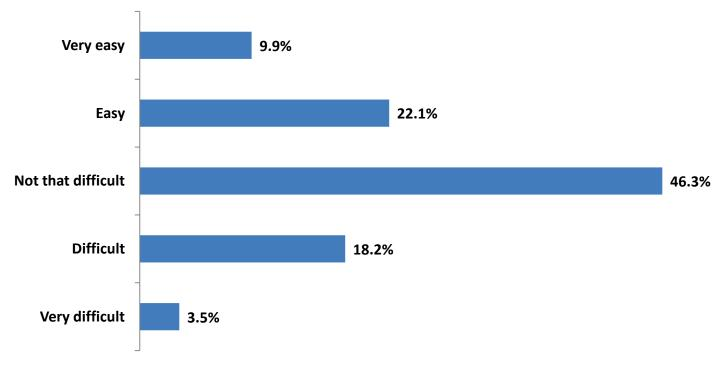
# Demographic Summary



# **Demographic Summary**

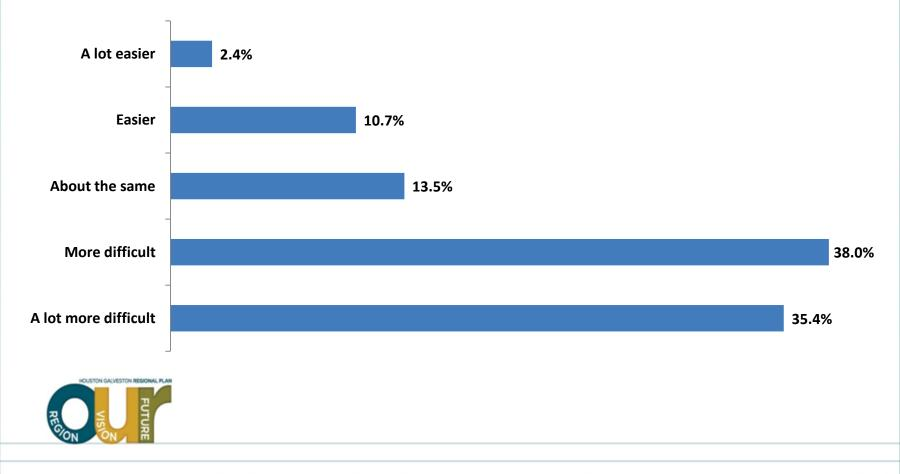


From where you live, how difficult/easy is it for you to get to the places you want to go?

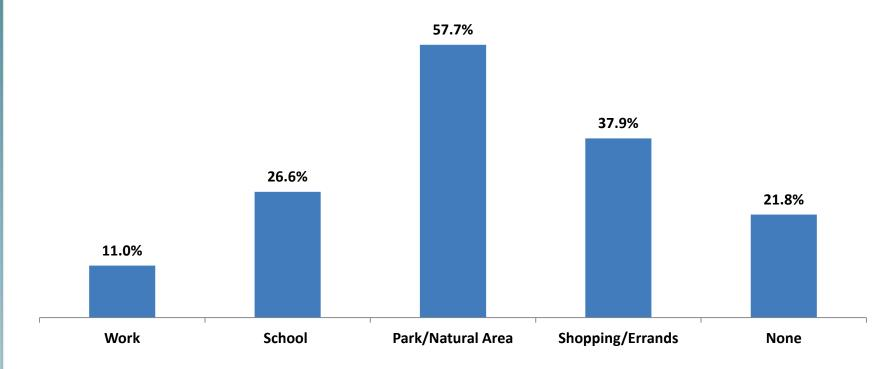




Do you think it will be easier or more difficult in the year 2040 for people to reach the places they want to go than it is today?



From where you live, which of the following could you reach in 10 minutes or less comfortably by bicycling or walking?





# From where you live, how much time does it usually take for you to reach the following destinations? Park/Natural Area

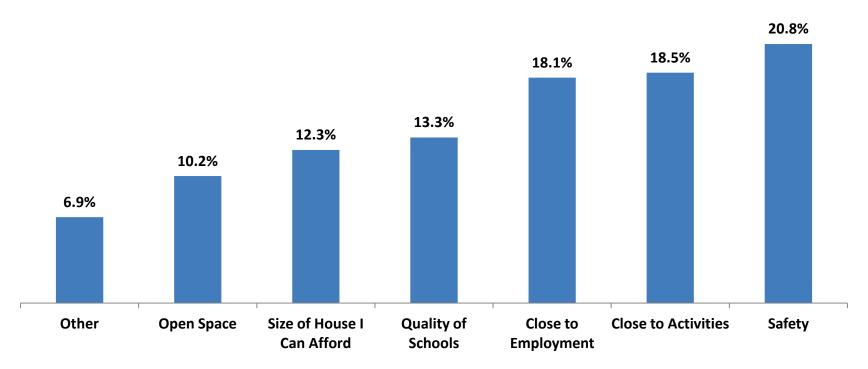
(Choices: Less than 10 minutes, 10 - 30 minutes, 30 - 45 minutes, 45 to 60 minutes, More than 60 minutes, and I don't go there)

Choice: Less than 10 minutes

Below \$50K	Above \$50K
46.7%	59.5%



If you could live anywhere in the region, which of the following would be the most important factor in your decision?





If you could live anywhere in the region, which of the following would be the most important factor in your decision?

(Choices: Close to activities (walking/bicycling distance), Size of house I can afford, Open space, Close to employment, Quality of schools, Safety, and Other)

Choice: Open Space

Rural	Suburban	Urban
34.3%	10.6%	5.0%

**Choice:** Close to Activities

Rural	Suburban	Urban
4.4%	13.0%	30.0%



If you could live anywhere in the region, which of the following would be the most important factor in your decision?

(Choices: Close to activities (walking/bicycling distance), Size of house I can afford, Open space, Close to employment, Quality of schools, Safety and Other)

**Choice:** Close to Activities (Walking/Bicycling Distance)

Under 35	35 to 44	45 to 54	55 to 64	65 years
years	years	years	years	and older
30.6%	14.8%	14.8%	17.8%	19.2%



If you could live anywhere in the region, which of the following would be the most important factor in your decision?

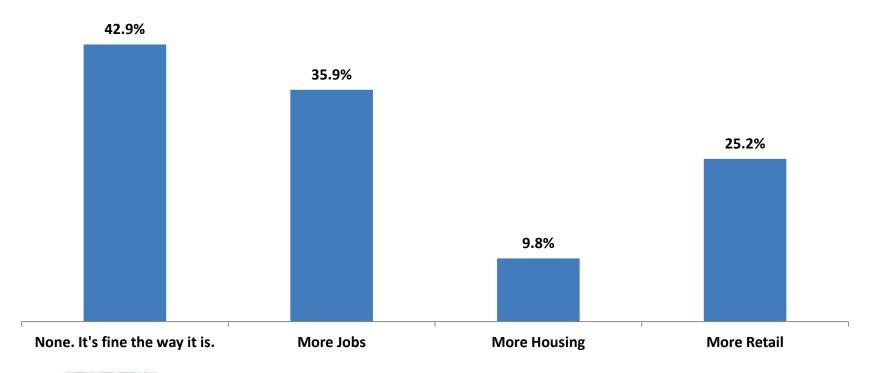
(Choices: Close to activities (walking/bicycling distance), Size of house I can afford, Open space, Close to employment, Quality of schools, Safety and Other)

#### **Choice:** Quality of schools

Under 35	35 to 44	45 to 54	55 to 64	65 years
years	years	years	years	and older
13.1%	29.1%	15.8%	5.4%	3.9%



As our region continues to grow, which of the following would you like to see in the area where you live?





As our region continues to grow, which of the following would you like to see in the area where you live?

(Choices: More Jobs, More Housing, More Retail, None, It's fine the way it is).

**Choice:** None. It's fine the way it is

African American	Asian	Hispanic	White
20.6%	27.0%	36.1%	46.5%



As our region continues to grow, which of the following would you like to see in the area where you live?

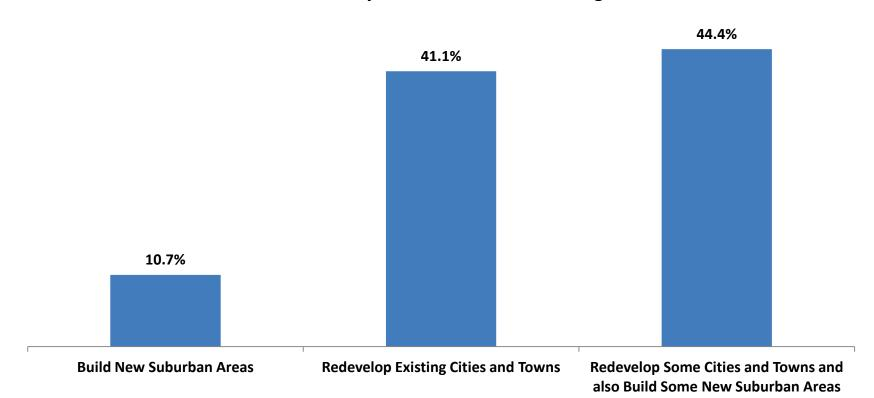
(Choices: None. It's fine the way it is, More Jobs, More Housing, and More Retail)

Choice: None. It's fine the way it is

Under 35	35 to 44	45 to 54	55 to 64	65 years
years	years	years	years	and older
27.7%	37.7%	45.9%	46.0%	59.2%



What is the best way to accommodate future growth?





By the year 2040, our region will need to build new housing, shops, and workplaces for more than 3.5 million additional residents. Which would be the best way to accommodate that growth?

(Choices: Build New Suburban Areas, Redevelop Existing Cities, Redevelop Some Cities and Towns and Build New Suburban Areas and No Opinion/I Don't Know)

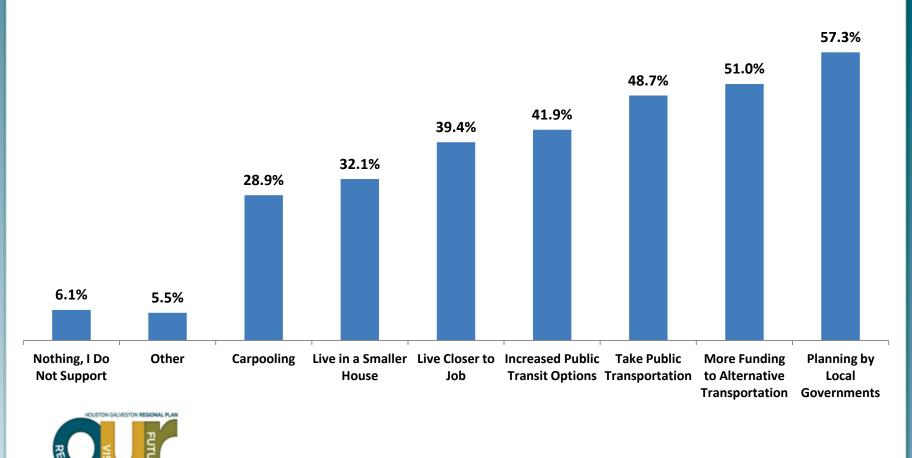
#### **Choice:**

Redevelop existing cities and towns to build new housing and shops where streets and city services already exist

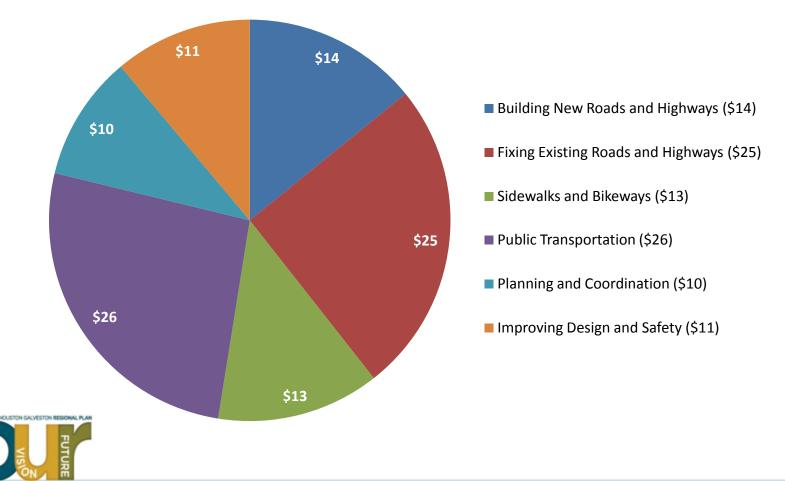
Rural	Suburban	Urban
33.3%	33.8%	53.4%



What would you support to make this alternative a reality?



How the region would spend \$100 to improve the region's transportation system

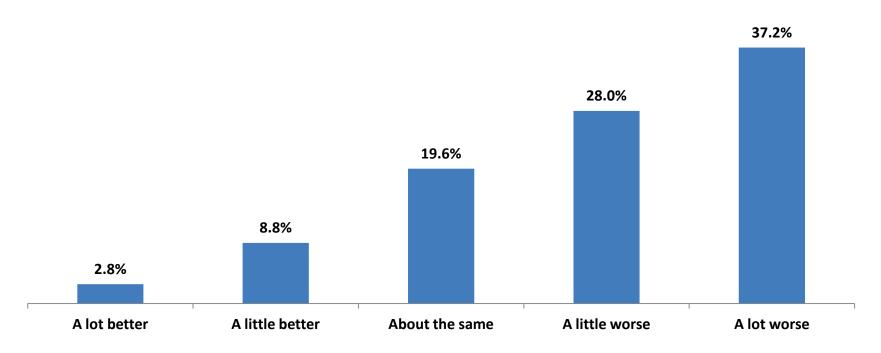


As we grow, steps should be taken to preserve our region's wetlands, forests, prairies and shorelines.

95.5% AGREE

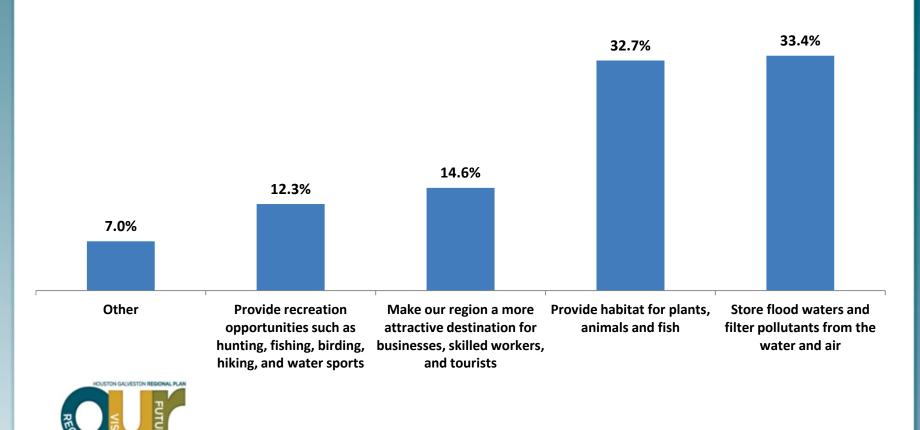


How do you think the quality of the region's air, water and natural areas will be in the year 2040 compared to today?





What is the most important reason to step up efforts to preserve our region's wetlands, forests and prairies?



Rate your level of agreement with the following statements about strategies for preserving the region's wetlands, forests, prairies and shorelines.

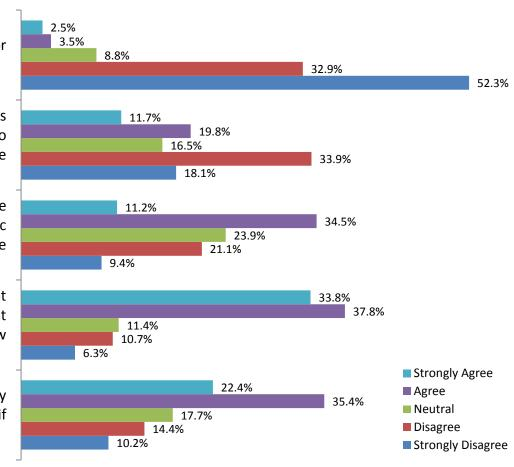
Preserving these areas is not a high priorty for me. We don't need to do anything

We can do a good job preserving these areas through voluntary actions and contributions to conservation groups, we don't need any more public spending, regulations or policies

I don't support stricter regulations on private land, but would support limiting public investments, such as road construction, in these areas

I would support stricter regulations to prevent development in these areas, even if it meant there would be less land available for new housing and businesses

I would support the use of public funds to buy and preserve these areas for public use, even if it meant higher taxes or fees



Rate your level of agreement with the following statements about strategies for preserving the region's wetlands, forests, prairies and shorelines:

I would support the use of public funds to buy and preserve these areas for public use, even if it meant higher taxes or fees.

(Choices: Strongly Agree, Agree, Neutral, Disagree and Strongly Disagree)

**Choice:** Strongly Agree

Rural	Suburban	Urban
13.2%	20.2%	28.8%



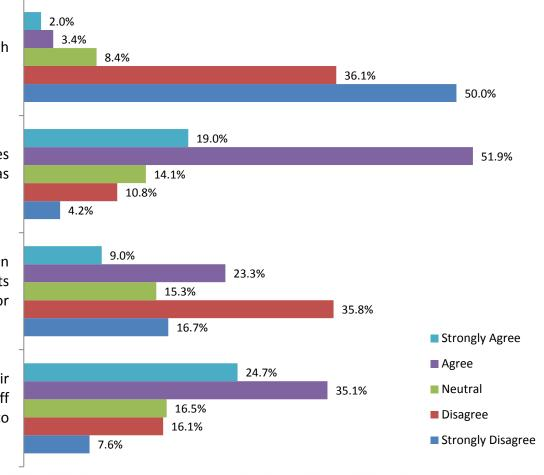
Rate your level of agreement with the following strategies for cleaning up our region's air and water.

Cleaning up the region's air and water are not high priorities for me, we don't need to do anything

We need to have a balanced approach that includes voluntary measures and some regulations, as long as the costs are not too high

We can do a good job through voluntary education and incentive programs for businesses and residents to reduce pollution, we don't need stricter rules or enforcement

We need stricter rules and enforcement on air emissions, wastewater discharges, and runoff pollution, even if they would result in higher costs to residents and businesses



Rate your level of agreement with the following strategies for cleaning up our region's air and water:

We need stricter rules and enforcement on air emissions, wastewater discharges, and runoff pollution, even if they would result in higher costs to residents and businesses.

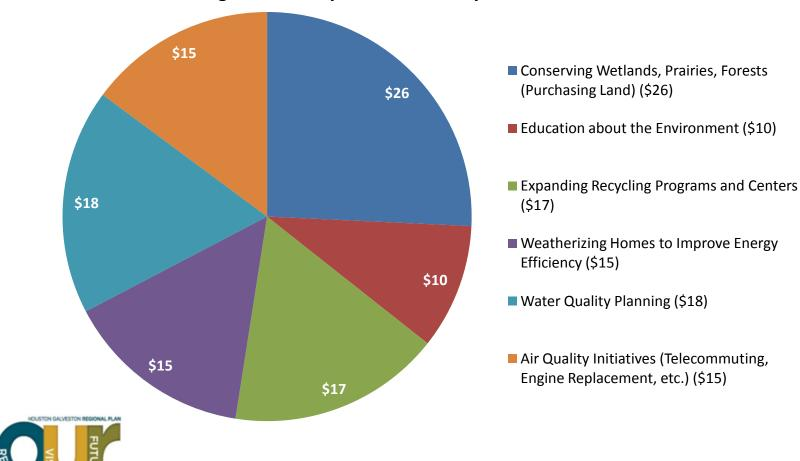
(Choices: Strongly Agree, Agree, Neutral, Disagree and Strongly Disagree)

**Choice:** Strongly Agree

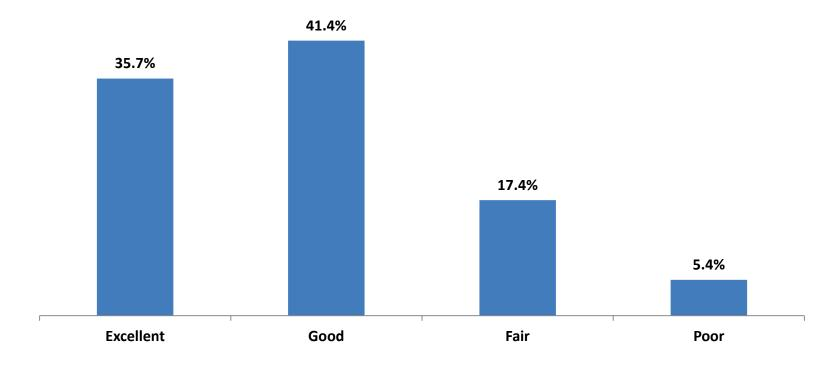
Rural	Suburban	Urban
13.1%	21.2%	32.9%



#### How the region would spend \$100 to improve the environment

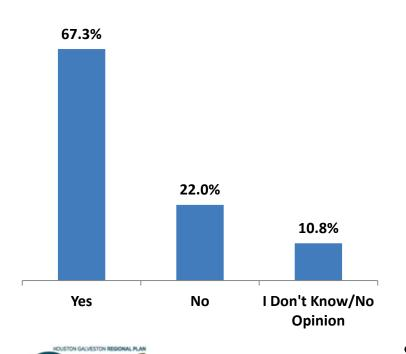


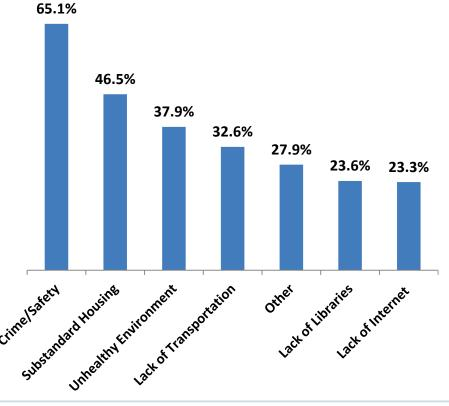
I think the opportunities for getting a good education in my community are:





Are there factors in your community besides the quality of schools that make it a poor environment for getting a good education? Which factors in your community (besides the quality of the schools) make it a poor environment for getting a good education?





Are there factors in your community besides the quality of the schools that make it a poor environment for getting a good education?

(Choices: Yes, No, and I Don't Know/No Opinion)

Choice: Yes

African American	Asian	Hispanic	White
85.9%	61.1%	82.8%	60.1%



Are there factors in your community besides the quality of the schools that make it a poor environment for getting a good education?

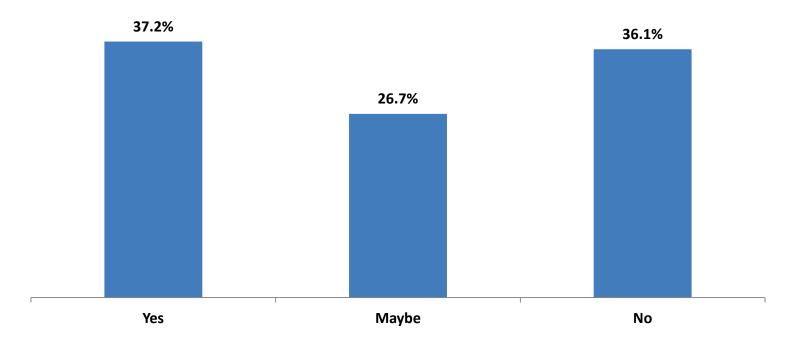
(Choices: Yes, No, and I Don't Know/No Opinion)

Choice: No

Below \$50K	Above \$150K
10.9%	37.3%



Do you have an interest in learning a new skill that will improve your job prospects and earning potential?





Do you have an interest in learning a new skill that will improve your job prospects and earning potential?

(Choices: Yes, Maybe, and No)

Choice: Yes

Below \$50K	Between \$50K to \$150K	Above \$150K
57.6%	39.6%	26.1%



Do you have an interest in learning a new skill that will improve your job prospects and earning potential?

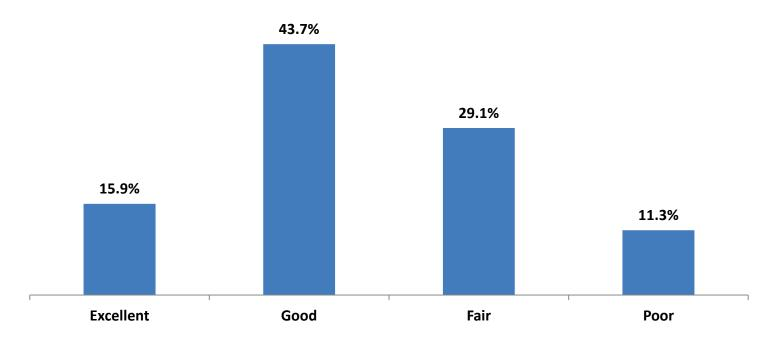
(Choices: Yes, Maybe and No)

Choice: Yes

African American	Asian	Hispanic	White
59.9%	61.2%	60.8%	30.8%



How would you rate the opportunities for learning new job skills where you live?





# How would you rate the opportunities for learning new job skills where you live?

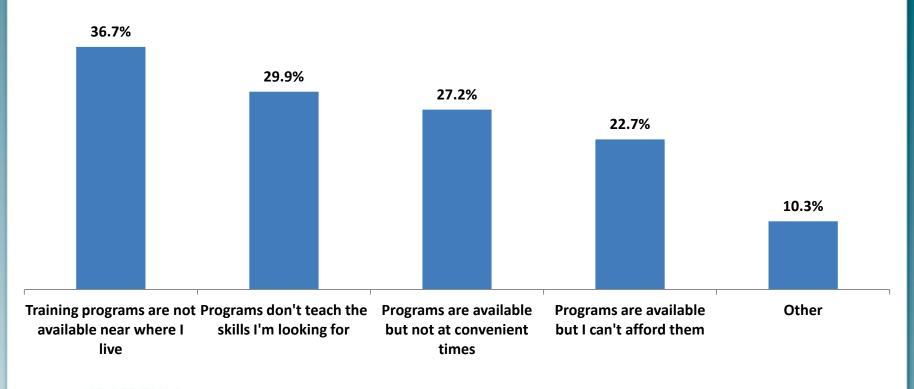
(Choices: Excellent, Good, Fair, and Poor)

Choice: Good

Rural	Suburban	Urban
28%	44%	45%



Why do you think your opportunities for learning new job skills are fair or poor?





# Why do you think opportunities for learning new job skills are fair or poor?

(Choices: Training programs are not available near where I live, Programs are available but I can't afford them, Programs are available but not at convenient times, Programs don't teach the skills I'm looking for, and Other)

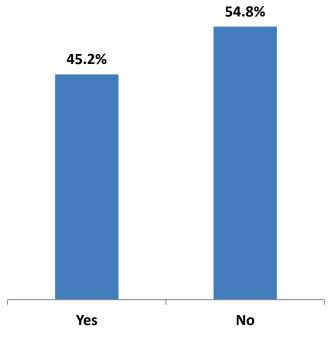
Choice: Training programs are not available near where I live

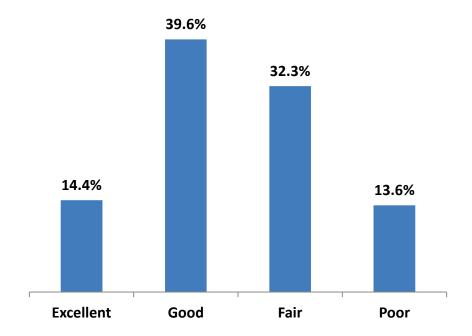
Rural	Suburban	Urban
51.5%	37.1%	32.8%



Do you currently have or have you considered starting a small business?

How would you rate the opportunities available where you live to get training and support to make your business successful?







How would you rate the opportunities available where you live to get training and support to make your business successful?

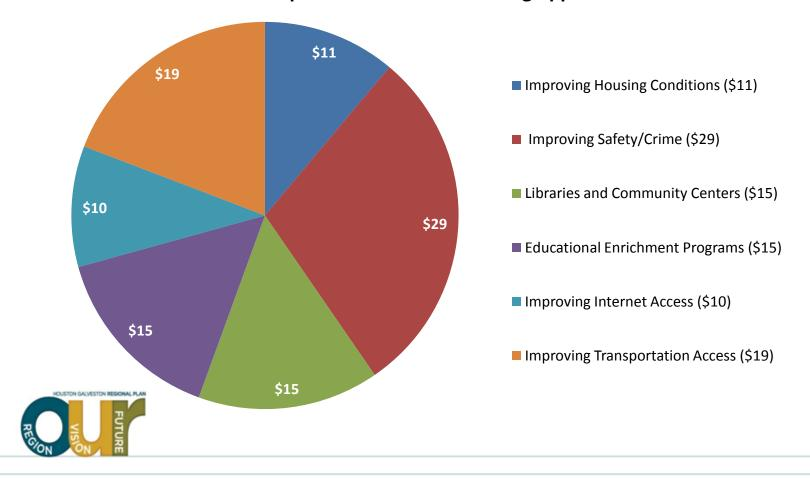
(Choices: Excellent, Good, Fair, and Poor)

Choice: Poor

Below \$50K	Above \$150K
26.4%	7.7%



How the region would spend \$100 to improve the region's community factors that impact education and training opportunities



### What Can We Learn?

### Less Time on the Road

- Not a burning issue today, but a future concern.
- Support for planning.
- Support for balanced investments.
- Demographic, geographic differences.
- People concerned about density?
- Influence of school districts overstated?



### What Can We Learn?

### Greener Region

- <u>Strong</u> support for conservation and environmental stewardship, least variation.
- Conserving natural areas had highest support.
- Support for public expenditures and regulations, skepticism about entirely voluntary approaches.
- Rural attitudes differ significantly.



### What Can We Learn?

### **Competitive Workforce**

- Majority satisfied with training opportunities, but satisfaction lowest in rural areas.
- More non-whites, lower income people interested in learning new skills.
- Community factors perceived as detrimental to learning environment, particularly among non-whites.





Alelp make the vision for a better tomorrow a reality!

Home

Background \*

Get Involved \*

Plan Development \*

Resources

### Think 2040 Survey Results

Click the links below to see survey results, including results from the expenditures preferences questions. Each link will open in a new window. Click here for background information about the survey.

### Survey Results

The alternatives survey contained a series of questions about the tradeoffs involved in pursuing various futures in the region. Click on each link below to see how respondents answered.

Overall Region

By County

Coastal vs. Inland

Cities vs. Unincorporated Areas

By Location (Rural/Suburban/Urban)

By Age

By Gender

By Ethnicity

By Education

By Household Size

By Household Income

By Length of Residence in the Region

### **Expenditures Preferences**

The survey asked respondents how they would spend \$100 on the region's transportation system, the environment, and community factors. Click on each link below to see how respondents answered.

Overall Region

By County

Coastal vs. Inland

Cities vs. Unincorporated Areas

By Location (Rural/Suburban/Urban)

By Age

By Gender

By Ethnicity

By Education

By Household Size

By Household Income

By Length of Residence in the Region

### **Quick Links**



#### Share your opinion!

Ever wanted to attend a town hall meeting in your pajamas?



### Community Ambassador

Community Ambassador Team (CAT) Help your community get connected



### Contact Us

About the Houston Galveston Regional Plan





Articles, plans, presentations, agendas, minutes and more



### Preferred Sustainability

Earn extra points when applying for grants



#### **Upcoming Events**

Join us at an upcoming event in your region

### Houston-Galveston Area Council



www.ourregion.org

